

# swivelling support for fixed hose reels

quick fit swivel brackets supplied on request



#### Art. 843005

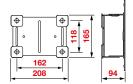
Swivelling support in steel

for fixed hose reels in painted steel series 290 - 330 - 390 - 430

Art. 843006

Swivelling support in AISI 304 stainless steel for fixed hose reels in stainless steel and Aisi 304

series 290 - 330 - 390 - 430

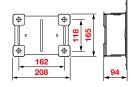





## Art. 845005

Swivelling support in steel

for fixed enclosed hose reels in painted steel series 450





## Art. 853005

Swivelling support in steel

for fixed hose reels in painted steel series 530

Art. 853006

Swivelling support in AISI 304 stainless steel for fixed hose reels in stainless steel and Aisi 304 series 530 # 162 208 94



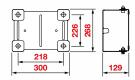
### Art. 854005

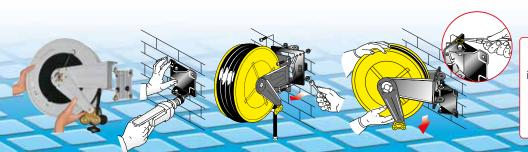
Swivelling support in steel

for fixed hose reels in painted steel series 540

Art. **854006** 

Swivelling support in AISI 304 stainless steel for fixed hose reels in stainless steel and Aisi 304 series 540





The quick coupling swivelling support facilitates hose reels installation and enables 40° rotation to the right or left or locking in fixed positioned at 0° by means of clamping with two screws is available by request